### IN THE UNITED STATES DISTRICT COURT FOR THE NORTHERN DISTRICT OF ILLINOIS

TRIUMPH IP LLC,

Plaintiff,

v.

ILLINOIS TOOL WORKS INC.,

Defendant.

C.A. No. 1:22-cv-02756

**JURY TRIAL DEMANDED** 

**PATENT CASE** 

#### ORIGINAL COMPLAINT FOR PATENT INFRINGEMENT

Plaintiff Triumph IP LLC files this Original Complaint for Patent Infringement against Illinois Tool Works Inc., and would respectfully show the Court as follows:

#### I. THE PARTIES

- 1. Plaintiff Triumph IP LLC ("Triumph" or "Plaintiff") is a Texas limited liability company having an address at 1401 Lavaca Street, Suite 922, Austin, TX 78701.
- 2. On information and belief, Defendant Illinois Tool Works Inc. ("Defendant") is a corporation organized and existing under the laws of Delaware, with its principal place of business at 155 Harlem Avenue, Glenview, Illinois 60025, and with a registered agent at CT Corporation System, 208 South LaSalle Street, Suite 814, Chicago, IL 60604.

#### II. JURISDICTION AND VENUE

- 3. This action arises under the patent laws of the United States, Title 35 of the United States Code. This Court has subject matter jurisdiction of such action under 28 U.S.C. §§ 1331 and 1338(a).
- 4. On information and belief, Defendant is subject to this Court's specific and general personal jurisdiction, pursuant to due process and the Illinois Long-Arm Statute, due at least to its business in this forum, including at least a portion of the infringements alleged herein at 155

Harlem Avenue, Glenview, Illinois 60025. Furthermore, Defendant is subject to this Court's specific and general personal jurisdiction because Defendant maintains its principal place of business in this District.

- 5. Without limitation, on information and belief, Defendant has derived revenues from its infringing acts occurring within Illinois. Further, on information and belief, Defendant is subject to the Court's general jurisdiction, including from regularly doing or soliciting business, engaging in other persistent courses of conduct, and deriving substantial revenue from goods and services provided to persons or entities in Illinois. Further, on information and belief, Defendant is subject to the Court's personal jurisdiction at least due to its sale of products and/or services within Illinois. Defendant has committed such purposeful acts and/or transactions in Illinois such that it reasonably should know and expect that it could be haled into this Court as a consequence of such activity.
- 6. Venue is proper in this district under 28 U.S.C. § 1400(b). On information and belief, Defendant maintains its principal place of business in Illinois. On information and belief, from and within this District Defendant has committed at least a portion of the infringements at issue in this case.
- 7. For these reasons, personal jurisdiction exists and venue is proper in this Court under 28 U.S.C. § 1400(b).

## III. <u>COUNT I</u> (PATENT INFRINGEMENT OF UNITED STATES PATENT NO. 7,177,291)

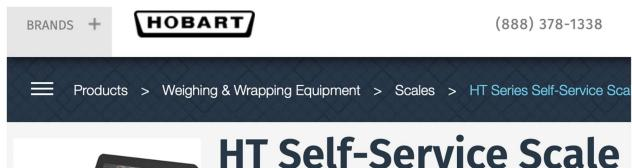
- 8. Plaintiff incorporates the above paragraphs herein by reference.
- 9. On February 13, 2007, United States Patent No. 7,177,291 ("the '291 Patent") was duly and legally issued by the United States Patent and Trademark Office. The '291 Patent is titled "Method for Associating an Apparatus in a Communication Network." The term of the '291 patent

has been adjusted by 1,126 days. A true and correct copy of the '291 Patent is attached hereto as Exhibit A and incorporated herein by reference.

- 10. Triumph is the assignee of all right, title, and interest in the '291 patent, including all rights to enforce and prosecute actions for infringement and to collect damages for all relevant times against infringers of the '291 Patent. Accordingly, Triumph possesses the exclusive right and standing to prosecute the present action for infringement of the '291 Patent by Defendant.
- 11. The invention in the '291 Patent relates to the field of associating an apparatus to a communication network capable of sharing the same transmission frequency resources as another neighboring network. (Ex. A at col. 1:9-12). The inventor's recognized inefficiencies of the prior art when the collision of the frames originating from two networks contacting the same apparatus and developed an improved method. (*Id.* at col. 1:38-40).
- 12. Local networks using sharing of the radio resource in Frequency Division Multiple Access ("FDMA") mode are required to use one channel from among a finite set of channels, which is given and granted by the standardizing bodies. (*Id.* at col. 1:19-22). To avoid mutual disturbance, it is oven advisable to implement techniques for probing various channels. (*Id.* at col. 1:23-24). Equipment wishing to create a wireless network will listen to channels and choose a channel which it deems to be free of any radio activity, using a dynamic frequency selection ("DFS") mechanism. (*Id.* at col. 1:26-30). However, when there are multiple local networks, it is possible that two networks, though geographically close, may have chosen the same frequency, without interfering with one another. (*Id.* at col. 1:31-34). This is all the more probable the lower the number of channels dedicated to this service. (*Id.* at col. 1:34-35). It may be the case where an apparatus which has to associate itself with a network may also be able to communicate with a

base station of another network, causing the problem of the collision of frames originating from the two networks at the level of the apparatus. (*Id.* at col. 1:36-40).

- 13. The inventors recognized that they could reduce the collision of frames in a communications network when associating an apparatus to a first communication network by performing the steps of detecting by the apparatus a first transmission channel, determining a collision on the channel between signals originating from the first network and from a second network; in case of collision, transmitting a change of channel request to the first network, and associating the apparatus with a base station of the first network following non-detection of a collision. (*Id.* at col. 4:41-53).
- Direct Infringement. Upon information and belief, Defendant has been directly infringing at least claim 1 of the '291 patent in Illinois, and elsewhere in the United States, by performing actions comprising at least performing the claimed process for associating an apparatus to a first communication network with transmissions in the first network being performed on a first channel using the Hobart HTs, HTi, and HTm Self-Service Scales ("Accused Instrumentality") (e.g., https://www.hobartcorp.com/products/weigh-wrap/scales/hti-self-service-scale).
- 15. The Accused Instrumentality practices a process for associating an apparatus (*e.g.*, the Accused Instrumentality) to a first communication network (*e.g.*, Wi-Fi network of an access point), with transmissions in the first network (*e.g.*, Wi-Fi network of an access point) being performed on a first channel (*e.g.*, a communication channel). The Accused Instrumentality supports IEEE 802.11n standard. It gets associated with an access point according to the standard. The Accused Instrumentality supports IEEE 802.11n standard. It gets associated with an access point according to the standard.





# HT Self-Service Scale with Large Elevated Display

Offer consumers self-service convenience and touch screen ease

MODEL	HTs	HTi	HTm
FLEXIBLE SCREEN LAYOUTS	Yes, standard screen layouts with customization	Yes, standard screen layouts with customization	Yes, standard screen layouts with customization
WIRELESS	Ethernet wired (Std.), wireless 802.11 a/b/g/n (Opt.)	Wired and wireless 802.11 a/b/g/n (Std.)	AC Wireless, Wired and wireless 802.11 a/b/g/n/ac (Std.)

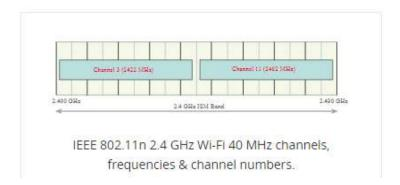
(E.g., https://www.hobartcorp.com/products/weigh-wrap/scales/hti-self-service-scale).

The IEEE 802.11 HT STA provides physical layer (PHY) and medium access control (MAC) features that can support a throughput of 100 Mb/s and greater, as measured at the MAC data service access point (SAP). An HT STA supports HT features as identified in Clause 9 and Clause 20. An HT STA operating in the 5 GHz band supports transmission and reception of frames that are compliant with mandatory PHY specifications as defined in Clause 17. An HT STA operating in the 2.4 GHz band supports transmission and reception of frames that are compliant with mandatory PHY specifications as defined in Clause 18 and Clause 19. An HT STA is also a quality of service (QoS) STA. The HT features are available to HT STAs associated with an HT access point (AP) in a basic service set (BSS). A subset of the HT features is available for use between two HT STAs that are members of the same independent basic service set (IBSS).

An HT STA has PHY features consisting of the modulation and coding scheme (MCS) set described in 20.3.5 and physical layer convergence procedure (PLCP) protocol data unit (PPDU) formats described in 20.1.4. Some PHY features that distinguish an HT STA from a non-HT STA are referred to as multiple input, multiple output (MIMO) operation; spatial multiplexing (SM); spatial mapping (including transmit beamforming); space-time block coding (STBC); low-density parity check (LDPC) encoding; and antenna selection (ASEL). The allowed PPDU formats are non-HT format, HT-mixed format, and HT-greenfield format. The PPDUs may be transmitted with 20 MHz or 40 MHz bandwidth.

#### (E.g., https://standards.ieee.org/standard/802 11n-2009.html).

With the use of IEEE 802.11n, there is the possibility of using signal bandwidths of either 20 MHz or 40 MHz. When 40 MHz bandwidth is used to gain the higher data throughput, this obviously reduces the number of channels that can be used.



(*E.g.*, <a href="https://www.electronics-notes.com/articles/connectivity/wifi-ieee-802-11/channels-frequencies-bands-bandwidth.php">https://www.electronics-notes.com/articles/connectivity/wifi-ieee-802-11/channels-frequencies-bands-bandwidth.php</a>).

#### 11.14.2 Basic 20/40 MHz BSS functionality

An HT AP declares its channel width capability (20 MHz only or 20/40 MHz) in the Supported Channel Width Set subfield of the HT Capabilities element.

An HT AP shall set the STA Channel Width field to 1 in frames in which it has set the Secondary Channel Offset field to SCA or SCB. An HT AP shall set the STA Channel Width field to 0 in frames in which it has set the Secondary Channel Offset field to SCN.

A non-AP HT STA declares its channel width capability (non-FC HT STA or FC HT STA) in the Supported Channel Width Set subfield in the HT Capabilities element.

the new BSS is identical to the primary channel of the existing 20/40 MHz BSSs and that the secondary channel of the new 20/40 MHz BSS is identical to the secondary channel of the existing 20/40 MHz BSSs, unless the AP discovers that on these two channels are existing 20/40 MHz BSSs with different primary and secondary channels.

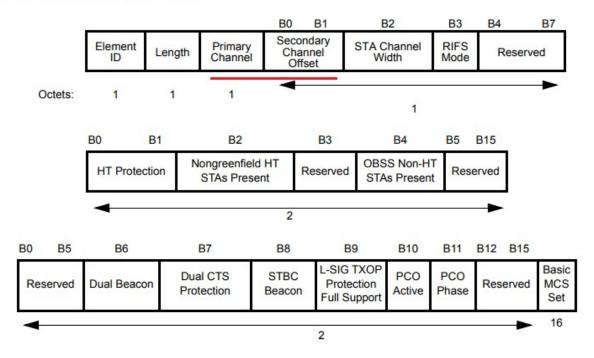
(E.g., https://standards.ieee.org/standard/802 11n-2009.html).

16. Upon information and belief, the Accused Instrumentality practices detecting by said apparatus (e.g., the Accused Instrumentality) of the first transmission channel (e.g., a communication channel). The Accused Instrumentality supports IEEE 802.11n standard. It gets associated with an access point according to the standard. It receives high throughput operation element from the access point. It determines a primary and secondary channel pair for data transmission with the access point.

The IEEE 802.11 HT STA provides physical layer (PHY) and medium access control (MAC) features that can support a throughput of 100 Mb/s and greater, as measured at the MAC data service access point (SAP). An HT STA supports HT features as identified in Clause 9 and Clause 20. An HT STA operating in the 5 GHz band supports transmission and reception of frames that are compliant with mandatory PHY specifications as defined in Clause 17. An HT STA operating in the 2.4 GHz band supports transmission and reception of frames that are compliant with mandatory PHY specifications as defined in Clause 18 and Clause 19. An HT STA is also a quality of service (QoS) STA. The HT features are available to HT STAs associated with an HT access point (AP) in a basic service set (BSS). A subset of the HT features is available for use between two HT STAs that are members of the same independent basic service set (IBSS).

An HT STA has PHY features consisting of the modulation and coding scheme (MCS) set described in 20.3.5 and physical layer convergence procedure (PLCP) protocol data unit (PPDU) formats described in 20.1.4. Some PHY features that distinguish an HT STA from a non-HT STA are referred to as multiple input, multiple output (MIMO) operation; spatial multiplexing (SM); spatial mapping (including transmit beamforming); space-time block coding (STBC); low-density parity check (LDPC) encoding; and antenna selection (ASEL). The allowed PPDU formats are non-HT format, HT-mixed format, and HT-greenfield format. The PPDUs may be transmitted with 20 MHz or 40 MHz bandwidth.

The operation of HT STAs in the BSS is controlled by the HT Operation element. The structure of this element is defined in Figure 7-95o24.

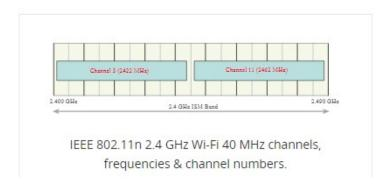


(E.g., <a href="https://standards.ieee.org/standard/802\_11n-2009.html">https://standards.ieee.org/standard/802\_11n-2009.html</a>).

Field	Definition	Encoding	Reserved in IBSS ?
Primary Channel	Indicates the channel number of the primary channel. See 11.14.2.	Channel number of the primary channel	N
Secondary Channel Offset	Indicates the offset of the secondary channel relative to the primary channel.	Set to 1 (SCA) if the secondary channel is above the primary channel Set to 3 (SCB) if the secondary channel is below the primary channel Set to 0 (SCN) if no secondary channel is present The value 2 is reserved	N

(E.g., https://standards.ieee.org/standard/802 11n-2009.html).

With the use of IEEE 802.11n, there is the possibility of using signal bandwidths of either 20 MHz or 40 MHz. When 40 MHz bandwidth is used to gain the higher data throughput, this obviously reduces the number of channels that can be used.



(*E.g.*, https://www.electronics-notes.com/articles/connectivity/wifi-ieee-802-11/channels-frequencies-bands-bandwidth.php).

#### 11.14.2 Basic 20/40 MHz BSS functionality

An HT AP declares its channel width capability (20 MHz only or 20/40 MHz) in the Supported Channel Width Set subfield of the HT Capabilities element.

An HT AP shall set the STA Channel Width field to 1 in frames in which it has set the Secondary Channel Offset field to SCA or SCB. An HT AP shall set the STA Channel Width field to 0 in frames in which it has set the Secondary Channel Offset field to SCN.

A non-AP HT STA declares its channel width capability (non-FC HT STA or FC HT STA) in the Supported Channel Width Set subfield in the HT Capabilities element.

If the AP or IDO STA starts a 20/40 MHz BSS in the 5 GHz band and the BSS occupies the same two channels as any existing 20/40 MHz BSSs, then the AP or IDO STA shall ensure that the primary channel of

the new BSS is identical to the primary channel of the existing 20/40 MHz BSSs and that the secondary channel of the new 20/40 MHz BSS is identical to the secondary channel of the existing 20/40 MHz BSSs, unless the AP discovers that on these two channels are existing 20/40 MHz BSSs with different primary and secondary channels.

(E.g., https://standards.ieee.org/standard/802 11n-2009.html).

17. Upon information and belief, the Accused Instrumentality practices determining of a collision on said channel between signals originating from the first network (*e.g.*, Wi-Fi network of an access point) and from a second network (*e.g.*, another Wi-Fi network of nearby access point, radar, etc.). The Accused Instrumentality determines a utilization of the primary or secondary channel (*i.e.*, collision on a channel) by another Wi-Fi network, radar system, etc.

#### 11.14.2 Basic 20/40 MHz BSS functionality

An HT AP declares its channel width capability (20 MHz only or 20/40 MHz) in the Supported Channel Width Set subfield of the HT Capabilities element.

An HT AP shall set the STA Channel Width field to 1 in frames in which it has set the Secondary Channel Offset field to SCA or SCB. An HT AP shall set the STA Channel Width field to 0 in frames in which it has set the Secondary Channel Offset field to SCN.

A non-AP HT STA declares its channel width capability (non-FC HT STA or FC HT STA) in the Supported Channel Width Set subfield in the HT Capabilities element.

If the AP or IDO STA starts a 20/40 MHz BSS in the 5 GHz band and the BSS occupies the same two channels as any existing 20/40 MHz BSSs, then the AP or IDO STA shall ensure that the primary channel of

the new BSS is identical to the primary channel of the existing 20/40 MHz BSSs and that the secondary channel of the new 20/40 MHz BSS is identical to the secondary channel of the existing 20/40 MHz BSSs, unless the AP discovers that on these two channels are existing 20/40 MHz BSSs with different primary and secondary channels.

While operating a 20/40 MHz BSS, an IDO STA or an AP may decide to move its BSS, and an AP may decide to switch the BSS to 20 MHz operation either alone or in combination with a channel move. These channel move or BSS width switch operations can occur if, for example, another BSS starts to operate in either or both of the primary or secondary channels, or if radar is detected in either or both of the primary or secondary channels, or for other reasons that are beyond the scope of this standard. Specifically, the AP or IDO STA may move its BSS to a different pair of channels, and the AP may separately, or in combination with the channel switch, change from a 20/40 MHz BSS to a 20 MHz BSS using either the primary channel of the previous channel pair or any other available 20 MHz channel. While operating a 20 MHz BSS, an IDO STA or an AP may decide to move its BSS, and an AP may decide to switch the BSS to a 20/40 MHz BSS, either alone or in combination with a channel move.

(E.g., https://standards.ieee.org/standard/802 11n-2009.html).

Radio regulations may require RLANs operating in the 5 GHz band to implement a mechanism to avoid cochannel operation with radar systems and to ensure uniform utilization of available channels. The DFS service is used to satisfy these regulatory requirements.

The DFS service provides for the following:

- Association of STAs with an AP in a BSS based on the STAs' supported channels.
- Quieting the current channel so it can be tested for the presence of radar with less interference from other STAs.
- Testing channels for radar before using a channel and while operating in a channel.
- Discontinuing operations after detecting radar in the current channel to avoid interference with radar.
- Detecting radar in the current and other channels based on regulatory requirements.
- Requesting and reporting of measurements in the current and other channels.
- Selecting and advertising a new channel to assist the migration of a BSS or IBSS after radar is detected.

(E.g., https://standards.ieee.org/standard/802 11-2007.html).

The requirements described in this subclause apply only when an HT STA is operating in a regulatory class for which the behavior limits set listed in Annex J includes the value 16; i.e., the regulatory class is subject to DFS with 50–100 µs radar pulses.

For an HT STA, the following MIB attributes shall be set to TRUE: dot11RegulatoryClassesImplemented, dot11RegulatoryClassesRequired, and dot11ExtendedChannelSwitchEnabled.

An AP operating a 20/40 MHz BSS, on detecting an OBSS whose primary channel is the AP's secondary channel, switches to 20 MHz BSS operation and may subsequently move to a different channel or pair of channels. An IBSS DFS owner (IDO) STA operating a 20/40 MHz IBSS, on detecting an OBSS whose primary channel is the IDO STA's secondary channel, may choose to move to a different pair of channels.

18. Upon information and belief, the Accused Instrumentality practices such that when said collision has been determined, transmitting a change of channel (*e.g.*, another communication channel) request to the first network (*e.g.*, Wi-Fi network of an access point). The Accused Instrumentality sends a request to switch channel on detection of utilization of the primary or secondary channel (*i.e.*, collision on a channel) by another Wi-Fi network, radar system, etc.

#### 11.14.2 Basic 20/40 MHz BSS functionality

An HT AP declares its channel width capability (20 MHz only or 20/40 MHz) in the Supported Channel Width Set subfield of the HT Capabilities element.

An HT AP shall set the STA Channel Width field to 1 in frames in which it has set the Secondary Channel Offset field to SCA or SCB. An HT AP shall set the STA Channel Width field to 0 in frames in which it has set the Secondary Channel Offset field to SCN.

A non-AP HT STA declares its channel width capability (non-FC HT STA or FC HT STA) in the Supported Channel Width Set subfield in the HT Capabilities element.

If the AP or IDO STA starts a 20/40 MHz BSS in the 5 GHz band and the BSS occupies the same two channels as any existing 20/40 MHz BSSs, then the AP or IDO STA shall ensure that the primary channel of

the new BSS is identical to the primary channel of the existing 20/40 MHz BSSs and that the secondary channel of the new 20/40 MHz BSS is identical to the secondary channel of the existing 20/40 MHz BSSs, unless the AP discovers that on these two channels are existing 20/40 MHz BSSs with different primary and secondary channels.

While operating a 20/40 MHz BSS, an IDO STA or an AP may decide to move its BSS, and an AP may decide to switch the BSS to 20 MHz operation either alone or in combination with a channel move. These channel move or BSS width switch operations can occur if, for example, another BSS starts to operate in either or both of the primary or secondary channels, or if radar is detected in either or both of the primary or secondary channels, or for other reasons that are beyond the scope of this standard. Specifically, the AP or IDO STA may move its BSS to a different pair of channels, and the AP may separately, or in combination with the channel switch, change from a 20/40 MHz BSS to a 20 MHz BSS using either the primary channel of the previous channel pair or any other available 20 MHz channel. While operating a 20 MHz BSS, an IDO STA or an AP may decide to move its BSS, and an AP may decide to switch the BSS to a 20/40 MHz BSS, either alone or in combination with a channel move.

Radio regulations may require RLANs operating in the 5 GHz band to implement a mechanism to avoid cochannel operation with radar systems and to ensure uniform utilization of available channels. The DFS service is used to satisfy these regulatory requirements.

The DFS service provides for the following:

- Association of STAs with an AP in a BSS based on the STAs' supported channels.
- Quieting the current channel so it can be tested for the presence of radar with less interference from other STAs.
- Testing channels for radar before using a channel and while operating in a channel.
- Discontinuing operations after detecting radar in the current channel to avoid interference with radar.
- Detecting radar in the current and other channels based on regulatory requirements.
- Requesting and reporting of measurements in the current and other channels.
- Selecting and advertising a new channel to assist the migration of a BSS or IBSS after radar is detected.

(E.g., https://standards.ieee.org/standard/802 11-2007.html).

The requirements described in this subclause apply only when an HT STA is operating in a regulatory class for which the behavior limits set listed in Annex J includes the value 16; i.e., the regulatory class is subject to DFS with  $50-100 \mu s$  radar pulses.

For an HT STA, the following MIB attributes shall be set to TRUE: dot11RegulatoryClassesImplemented, dot11RegulatoryClassesRequired, and dot11ExtendedChannelSwitchEnabled.

An AP operating a 20/40 MHz BSS, on detecting an OBSS whose primary channel is the AP's secondary channel, switches to 20 MHz BSS operation and may subsequently move to a different channel or pair of channels. An IBSS DFS owner (IDO) STA operating a 20/40 MHz IBSS, on detecting an OBSS whose primary channel is the IDO STA's secondary channel, may choose to move to a different pair of channels.

#### 10.3.15.1 MLME-CHANNELSWITCH.request

#### 10.3.15.1.2 Semantics of the service primitive

Change the parameter list in 10.3.15.1.2 follows:

The primitive parameters are as follows:

Insert the following row before the Channel Switch Count row in the untitled table defining the primitive parameters in 10.3.15.1.2:

Name	Type	Valid range	Description
Secondary Channel Offset	Integer	As in Table 7-27a	Specifies the position of secondary channel in relation to the primary channel.  The parameter shall be present if the MIB attribute dot11FortyMHzOperationImplemented is TRUE; otherwise, the parameter shall not be present.

(E.g., https://standards.ieee.org/standard/802\_11n-2009.html).

19. Upon information and belief, the Accused Instrumentality practices associating the apparatus with a base station (*e.g.*, an access point) of the first network (*e.g.*, Wi-Fi network of an access point), following non-detection of collision.

#### 11.14.2 Basic 20/40 MHz BSS functionality

An HT AP declares its channel width capability (20 MHz only or 20/40 MHz) in the Supported Channel Width Set subfield of the HT Capabilities element.

An HT AP shall set the STA Channel Width field to 1 in frames in which it has set the Secondary Channel Offset field to SCA or SCB. An HT AP shall set the STA Channel Width field to 0 in frames in which it has set the Secondary Channel Offset field to SCN.

A non-AP HT STA declares its channel width capability (non-FC HT STA or FC HT STA) in the Supported Channel Width Set subfield in the HT Capabilities element.

If the AP or IDO STA starts a 20/40 MHz BSS in the 5 GHz band and the BSS occupies the same two channels as any existing 20/40 MHz BSSs, then the AP or IDO STA shall ensure that the primary channel of

the new BSS is identical to the primary channel of the existing 20/40 MHz BSSs and that the secondary channel of the new 20/40 MHz BSS is identical to the secondary channel of the existing 20/40 MHz BSSs, unless the AP discovers that on these two channels are existing 20/40 MHz BSSs with different primary and secondary channels.

While operating a 20/40 MHz BSS, an IDO STA or an AP may decide to move its BSS, and an AP may decide to switch the BSS to 20 MHz operation either alone or in combination with a channel move. These channel move or BSS width switch operations can occur if, for example, another BSS starts to operate in either or both of the primary or secondary channels, or if radar is detected in either or both of the primary or secondary channels, or for other reasons that are beyond the scope of this standard. Specifically, the AP or IDO STA may move its BSS to a different pair of channels, and the AP may separately, or in combination with the channel switch, change from a 20/40 MHz BSS to a 20 MHz BSS using either the primary channel of the previous channel pair or any other available 20 MHz channel. While operating a 20 MHz BSS, an IDO STA or an AP may decide to move its BSS, and an AP may decide to switch the BSS to a 20/40 MHz BSS, either alone or in combination with a channel move.

Radio regulations may require RLANs operating in the 5 GHz band to implement a mechanism to avoid cochannel operation with radar systems and to ensure uniform utilization of available channels. The DFS service is used to satisfy these regulatory requirements.

The DFS service provides for the following:

- Association of STAs with an AP in a BSS based on the STAs' supported channels.
- Quieting the current channel so it can be tested for the presence of radar with less interference from other STAs.
- Testing channels for radar before using a channel and while operating in a channel.
- Discontinuing operations after detecting radar in the current channel to avoid interference with radar.
- Detecting radar in the current and other channels based on regulatory requirements.
- Requesting and reporting of measurements in the current and other channels.
- Selecting and advertising a new channel to assist the migration of a BSS or IBSS after radar is detected.

#### (E.g., https://standards.ieee.org/standard/802 11-2007.html).

The requirements described in this subclause apply only when an HT STA is operating in a regulatory class for which the behavior limits set listed in Annex J includes the value 16; i.e., the regulatory class is subject to DFS with 50–100 µs radar pulses.

For an HT STA, the following MIB attributes shall be set to TRUE: dot11RegulatoryClassesImplemented, dot11RegulatoryClassesRequired, and dot11ExtendedChannelSwitchEnabled.

An AP operating a 20/40 MHz BSS, on detecting an OBSS whose primary channel is the AP's secondary channel, switches to 20 MHz BSS operation and may subsequently move to a different channel or pair of channels. An IBSS DFS owner (IDO) STA operating a 20/40 MHz IBSS, on detecting an OBSS whose primary channel is the IDO STA's secondary channel, may choose to move to a different pair of channels.

- 20. Plaintiff has been damaged as a result of Defendant's infringing conduct. Defendant is thus liable to Plaintiff for damages in an amount that adequately compensates Plaintiff for such Defendant's infringement of the '291 Patent, *i.e.*, in an amount that by law cannot be less than would constitute a reasonable royalty for the use of the patented technology, together with interest and costs as fixed by this Court under 35 U.S.C. § 284.
- 21. On information and belief, Defendant has had at least constructive notice of the '291 Patent, by operation of law and marking requirements have been complied with.

#### IV. <u>JURY DEMAND</u>

Plaintiff, under Rule 38 of the Federal Rules of Civil Procedure, requests a trial by jury of any issues so triable by right.

#### V. PRAYER FOR RELIEF

WHEREFORE, Plaintiff respectfully requests that the Court find in its favor and against Defendant, and that the Court grant Plaintiff the following relief:

- Judgment that one or more claims of United States Patent No. 7,177,291 have been a. infringed, either literally and/or under the doctrine of equivalents, by Defendant;
- b. Judgment that Defendant account for and pay to Plaintiff all damages to and costs incurred by Plaintiff because of Defendant's infringing activities and other conduct complained of herein;
- c. That Plaintiff be granted pre-judgment and post-judgment interest on the damages caused by Defendant's infringing activities and other conduct complained of herein;
- d. That Plaintiff be granted such other and further relief as the Court may deem just and proper under the circumstances.

May 25, 2022

**DIRECTION IP LAW** 

/s/Steven G. Kalberg

David R. Bennett (IL Bar No.: 6244214) Steven G. Kalberg (IL Bar No.: 6336131)

PO Box 14184

Chicago, Illinois 60614-0184 Telephone: (312) 291-1667

dbennett@directionip.com

skalberg@directionip.com

Attorneys for Plaintiff Triumph IP LLC