# IN THE UNITED STATES DISTRICT COURT FOR THE EASTERN DISTRICT OF VIRGINIA

LIFENET HEALTH,

*Plaintiff*,

v.

ZIMMER BIOMET HOLDINGS, INC. and EMBODY, INC.,

Defendants.

CASE No. 2:23-cv-00479

**JURY TRIAL DEMANDED** 

### **COMPLAINT**

Plaintiff LifeNet Health ("LifeNet") complains as follows against Zimmer Biomet Holdings, Inc. ("Zimmer") and Embody, Inc. ("Embody") (collectively, "Defendants"):

#### **THE PARTIES**

- 1. LifeNet is a nonstock corporation organized under the laws of the Commonwealth of Virginia, having a principal place of business at 1864 Concert Drive, Virginia Beach, Virginia 23453. LifeNet is a not for profit tax exempt corporation under Section 501(c)(3) of the Internal Revenue Code, and is a federally designated Organ Procurement Organization and tissue recovery agency.
- 2. Embody is a for profit corporation organized under the laws of the Commonwealth of Virginia, with its principal place of business at 4211 Monarch Way, Norfolk, Virginia 23508. Embody was founded as Embody LLC on April 11, 2014. Embody LLC was converted to Embody, Inc. on December 13, 2018. Embody is a subsidiary of Zimmer.
- 3. Zimmer is a for profit corporation organized under the laws of the state of Delaware, with its principal place of business at 345 East Main St., Warsaw, Indiana 46580. Zimmer acquired Embody on or about January 5, 2023. Zimmer completed the acquisition of all outstanding shares

of Embody on February 14, 2023.

### **JURISDICTION AND VENUE**

- 4. This is an action for patent infringement of U.S. Patent Nos. 10,137,223 ("the '223 Patent") and 11,318,227 ("the '227 Patent") (collectively, "the LifeNet Patents") under the United States Patent Laws, 35 U.S.C. § 1, *et seq*. This Court has subject matter jurisdiction over this action under 28 U.S.C. §§ 1331 and 1338.
- 5. This Court also has supplemental jurisdiction over the asserted state law claim for tortious interference pursuant to 28 U.S.C. § 1367(a) because the federal and state law claims derive from a common nucleus of operative facts.
- 6. This Court has personal jurisdiction over Embody because Embody is a Virginia corporation, with its principal place of business in Norfolk, Virginia. Embody has done continuous and systematic business in this District and has committed acts of infringement in this District, including at least by making, using, offering to sell, and selling LifeNet's patented inventions in this District.
- This Court has personal jurisdiction over Zimmer because Zimmer acquired Embody on January 5, 2023. By virtue of this acquisition of Embody, Zimmer does continuous and systematic business in this District and has committed acts of infringement in this District, including at least by making, using, offering to sell, and selling LifeNet's patented inventions in this District. Zimmer also continues to sell and offer to sell LifeNet's patented inventions in this District. See <a href="https://www.zimmerbiomet.com/en/products-and-solutions/specialties/sports-medicine/activbraid.html#contact">https://www.zimmerbiomet.com/en/products-and-solutions/specialties/sports-medicine/activbraid.html#contact</a> (offering ActivBraid suture) (last visited September 27, 2023); <a href="https://www.zimmerbiomet.com/content/dam/zb-corporate/en/support/coding-guides/4150.1-US-en-TAPESTRY-Biointegrative-Implant-Coding-Reference-Guide.pdf">https://www.zimmerbiomet.com/content/dam/zb-corporate/en/support/coding-guides/4150.1-US-en-TAPESTRY-Biointegrative-Implant-Coding-Reference-Guide.pdf</a> (offering TAPESTRY

implant) (last visited September 27, 2023).

8. Venue is proper in this District pursuant to 28 U.S.C. §§ 1391 and 1400 because Embody and LifeNet reside in this District. Furthermore, Embody, LifeNet, and Zimmer have regular and established places of business located in this District, and Embody and Zimmer have committed acts of infringement in this District.


### FACTUAL BACKGROUND

### A. <u>LifeNet's Novel Electrospinning Technology</u>

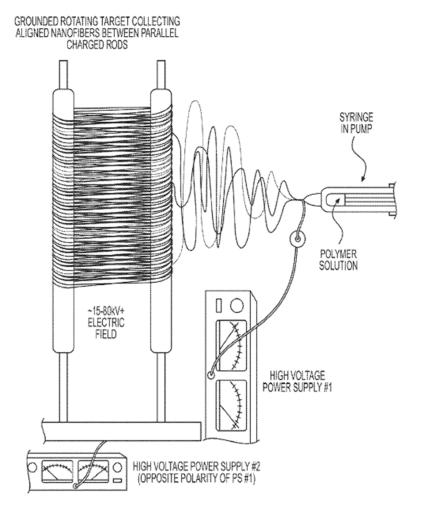
- 9. Originally founded in 1982 as Eastern Virginia Tissue Bank, LifeNet is a non-profit, global leader in regenerative medicine and life sciences. LifeNet fulfills its life-changing mission by focusing its efforts in three core areas: (1) LifeNet Health's Organ Procurement Organization, which saves more than 600 lives annually through transplantation; (2) LifeNet Health Biologics, which provides nearly 1 million tissue implants globally each year for use in many different surgical disciplines; and (3) LifeNet Health LifeSciences, which offers innovative human cell- and tissue-based solutions for improved drug discovery and enabling biomedical researchers developing the next generation of therapies.
- 10. Beginning in 2010, researchers at LifeNet, led by Dr. Michael Francis, a Research and Development Scientist at LifeNet, began developing novel improvements to a process known as electrospinning. Electrospinning techniques are used to form particles and fibers as small as one nanometer in diameter. The phenomenon involves the formation of a droplet of polymer melt at an end of a needle (also called a spinneret), the electric charging of that droplet, and an expulsion of parts of the droplet because of the repulsive electric force due to the electric charges. In electrospinning, fibers are formed from the liquid as the parts are expelled.
  - 11. Once a sufficiently high voltage is introduced to the polymer solution to create a

charge imbalance, the solution is then drawn towards a grounded collector through the static electric field. As the polymer solution erupts from the needle and the assembling polymer whips through space and rapidly thins into a fine stream, the solution assembles into fibers, leaving dry nano- to micro-scale fibers of tailorable physical attributes on the collector. Polymer solution properties, polymer or co-polymer solution composition, surface tension, conductivity, viscosity, applied electrical potential, polymer molecular weight, polymer solution flow rate, distance between spinner and collector, ambient parameters (e.g. humidity, air velocity, temperature) and motion of the collecting target can be altered to form fibers of controlled fiber distribution, diameter and alignment via electrospinning.

12. Working with electrospinning techniques in connection with a collagen/synthetic co-polymer solution, LifeNet's researchers led by Dr. Francis found that when extruding a solution from an electrified tip of a spinneret and collecting the extruded solution on a portion of a collector comprising multiple charged vertical rods on a rotating platform, the electrospun fibers could be collected between the opposing metal rods in a highly aligned fashion.




13. As shown in the renderings above of an early prototype of LifeNet's electrospinning technology, the collector comprised at least two vertical rods mounted on a platform. The rods were made of an electrical conducting material and were configured to split an electric field between them. The rods in the prototype above were configured to rotate about an axis passing through the center of the platform (as shown by the annotated red arrow above). Another embodiment of the electrospinning technology is shown in the following diagram:



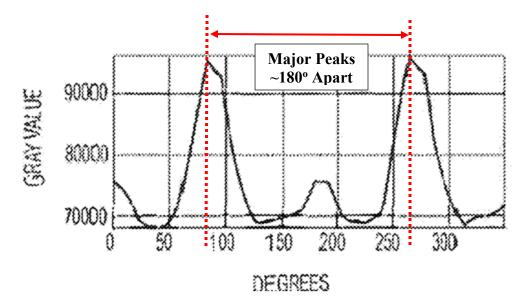
- 14. The diagram above shows another embodiment of LifeNet's electrospinning technology in operation. First, a syringe (or spinneret) is filled with a polymer solution (such as a collagen-based solution). The syringe is then subjected to a sufficiently high voltage to create a charge imbalance such that when the solution is ejected from the syringe and assembled into fibers it is drawn towards the charged rods on the collector. In the above embodiment, the rods are stationary and the fibers spin around the rods to form a highly aligned pattern. In some instances, the fibers may also move or jump from one rod to another rod. In other embodiments, the rods may rotate.
- 15. As the aligned fibers are collected, they can be coated on the surface of a biocompatible matrix (or scaffold) to form an elongated sheet. The aligned electrospun fibers on

the matrix can be configured in a direction parallel to the length of the elongated sheet.

16. The figures below show a highly magnified comparison between a matrix of electrospun fibers using LifeNet's patented technology (shown on the right), with a matrix of randomly electrospun fibers (on the left). As shown on the right, the aligned fiber membrane generated by LifeNet's patented electrospinning techniques lead to highly aligned fibers when compared to the randomly patterned fibers generated by traditional electrospinning techniques.



17. The degree of alignment of the fibers can be measured using a fast Fourier transform (FFT) analysis. When the results of the FFT analysis of the highly aligned fibers from LifeNet's patented technology are graphed on a frequency plot, they show major peaks on the y-axis that occur about every 180 degrees on the x-axis, as shown below. This indicates that the electrospun fibers are highly aligned.



18. This elongated sheet of aligned fibers can be applied as an implant on surgical sites of a soft-tissue injury (such as a damaged tendon) to aid in the recovery of the surgically-repaired tissue. By using an implant with electrospun fibers that are aligned in the same pattern as the naturally occurring fibers on the surgically repaired tissue, the recovery and tissue remodeling process is greatly enhanced and accelerated.

### B. <u>The LifeNet Patents</u>

- 19. To protect its novel electrospinning technology and the resulting treatment applications, LifeNet prepared and filed Provisional Application No. 61/785,031 ("the '031 Provisional Application") with the United States Patent and Trademark Office (USPTO) on March 14, 2013. In the ensuing years, LifeNet prepared and filed several non-provisional patent applications based on the '031 Provisional Application.
- 20. On November 27, 2018, the USPTO duly and legally issued the '223 Patent. The '223 Patent is entitled "Aligned Fiber and Method of Use Thereof" and names as inventors Michael Francis and Roy Ogle. The '223 Patent claims priority back to the '031 Provisional Application filed on March 14, 2013. A true and correct copy of the '223 Patent is attached as Exhibit A.

- 21. On May 3, 2022, the USPTO duly and legally issued the '227 Patent. The '227 Patent is entitled "Aligned Fiber and Method of Use Thereof." The '227 Patent is a divisional of the '223 Patent, names the same inventors, and also claims priority back to the '031 Provisional Application. A true and correct copy of the '227 Patent is attached as Exhibit B.
- 22. LifeNet is the owner, by assignment registered in the USPTO, of the entire right, title, and interest in the LifeNet Patents.
- 23. The LifeNet Patents generally describe a scaffold comprising an aligned fiber. Ex. A ('223 Patent) at Abstract. The LifeNet Patents further describe "a scaffold comprising one or more electrospun fibers wherein a fast Fourier transform (FFT) analysis result of the fibers have adjacent major peaks with about 180° apart from each other." *Id*.
- 24. Certain embodiments of the LifeNet patents describe crosslinking the aligned fiber and/or electrospun fiber. *Id.* at 12:27-30; 14:60-61. In some embodiments, "the crosslinking may be performed by any conventional chemical crosslinking method (e.g. chemical reagent-promoted, chemically reactive linker-promoted and/or enzyme-promoted) and/or dehydrothermal crosslinking method (e.g. heat-promoted condensation), forming the covalently crosslinked electrospun fiber(s)." *Id.* at 12:30-36. "In additional embodiments, the crosslinking comprises applying a cross-linking agent to the polymer or oligomer solutions to be electrospun." *Id.* at 12:36-38.
- 25. The LifeNet Patents further describe "methods of promoting differentiation of stem cells into osteoblasts, chondrocytes, ligament or tendon, the method comprising culturing the cells on the scaffold or aligned fiber described herein in conditions suitable for the cell differentiation." *Id.* at 1:19-24. The resulting implantable biocompatible matrix of aligned fibers "may be prepared by combining a sheet or sheets to facilitate surgical implantation." *Id.* at 8:23-25. In some

embodiments, "the materials for each elongated sheet in the multiple layers of sheets may be different from each other." *Id.* at 15:14-16.

- 26. The resulting implant can be used for a variety of purposes, such as "for tissue augmentation, contouring, restoring physiological function, repairing or restoring tissues damaged by disease or trauma, and/or delivering therapeutic agents to normal, damaged or diseased organs and tissues." *Id.* at 15:61-65.
- 27. Claim 1 of the '223 Patent recites "[a] scaffold comprising one or more electrospun fibers comprising collagen, wherein a fast Fourier transform (FFT) analysis result of the fibers have adjacent major peaks with about 180° apart from each other." *Id.* at 23:6-9.
- 28. Claim 1 of the '227 Patent recites a method of treating a tissue defect in a subject comprising "implanting at the tissue defect a scaffold comprising crosslinked fibers comprising collagen, wherein a result of a fast Fourier transform (FFT) analysis of the fibers demonstrates that the fibers have major adjacent peaks that are about 180° apart from each other, and applying the scaffold to the tissue defect to repair a tendon, a ligament or a nerve defect." Ex. B at 23:31-37.

### C. <u>LifeNet's Employment Agreements</u>

- 29. As a condition of his employment with LifeNet, Dr. Francis executed several agreements related to his employment. On May 2, 2012, as part of his promotion to the position of Research and Development Scientist, Dr. Francis executed an Employment Agreement ("Francis Employment Agreement"). A true and correct copy of the Francis Employment Agreement is attached as Exhibit C.
- 30. Section 4 of the Francis Employment Agreement includes the following provision governing any inventions that were created or developed by Dr. Francis in the course of his work for LifeNet:

Employee acknowledges and agrees that LifeNet Health owns, and will own, whether as "works made for hire" or otherwise, any and all documents, designs, drawings, charts, computer program code, computer software, specifications, notes, inventions, improvements, discoveries, and other works of any kind (collectively, "Works") that Employee creates or develops, whether alone or with others, in the course of Employee's employment with LifeNet Health, regardless of whether any such Work is in printed, mechanical, electronic, or other form and regardless of whether any such Work may be subject to patent, copyright, trademark, domain name, trade secret, mask work, or other legal protection. To the extent, if any, that LifeNet Health does not by operation of law automatically own all right, title, and interest in and to all such Works, Employee agrees to assign, and hereby does assign, to LifeNet Health any and all of his or her right, title, and interest in and to all such Works.

Ex. C (Francis Employment Agreement) at 4-5.

- 31. Section 4 also included a provision stating: "Employee agrees never to exploit, challenge, seek to register, or assign or license to any third party, directly or indirectly anywhere in the world, any of the rights owned by, or assigned to, LifeNet Health hereunder." *Id.* at 5. According to Section 5.2 of the Francis Employment Agreement, Dr. Francis's obligations under Section 4 survived the termination of the agreement.
- 32. Another individual, Nathan Kemper, was hired by LifeNet in 2011 as a design engineer to be part of Dr. Francis' team. Mr. Kemper also executed a number of agreements as a condition of his employment with LifeNet. On March 7, 2014, Mr. Kemper signed a Confidentiality, Non-Competition, Non-Solicitation, and Intellectual Property Agreement ("Kemper IP Agreement"). A true and correct copy of the Kemper IP Agreement is attached as Exhibit D.
- 33. Section 7 of this agreement included the following provision governing any inventions that were created or developed by Mr. Kemper in the course of his work for LifeNet:

Employee acknowledges and agrees that LifeNet owns, and will own, whether as "works made for hire" or otherwise, any and all documents, designs, drawings, charts, computer program code, computer software, specifications, notes, inventions, improvements, discoveries, and other works of any kind (collectively, "Works") that Employee creates or develops (or has created or developed), whether

alone or with others, in the course of Employee's employment with LifeNet, regardless of whether any such Work is in printed, mechanical, electronic, or other folm and regardless of whether any such Work may be subject to patent copyright, trademark, domain name, trade secret, mask work, or other legal protection. To the extent, if any, that LifeNet does not by operation of law automatically own all right, title, and interest in and to all such Works, Employee agrees to assign, and hereby does assign, to LifeNet any and all of his/her right, title, and interest in and to all such Works.

Ex. D (Kemper IP Agreement) at 5.

34. Like the Francis Employment Agreement, Section 7 of the Kemper IP Agreement also included a provision stating: "Employee agrees never to exploit, challenge, seek to register, or assign or license to any third party, directly or indirectly anywhere in the world, any of the rights owned by, or assigned to, LifeNet hereunder." *Id.* 

### D. <u>Embody Copies LifeNet's Patented Inventions in its Patents</u>

- 35. Embody was founded in 2014 in Norfolk Virginia, expending \$22 million in federal grant money from the Defense Advanced Research Projects Agency (DARPA) to develop collagen-based implants for soft tissue repair and augmentation. Facing a severe knowledge and technology deficit while under pressure to justify the significant federal grant money it received, Embody almost immediately began poaching LifeNet's locally based research team to develop its own tissue implants using LifeNet's patented technology.
- 36. In 2015, just a few years after LifeNet filed the '031 Provisional Application to protect its propriety technology, Embody recruited and hired Dr. Francis, the co-inventor on the LifeNet Patents. Initially hired as Embody's Director of Research and Development, Embody eventually promoted Dr. Francis to the role of Chief Scientific Officer. Almost immediately, Embody began utilizing LifeNet's patented electrospinning technology to develop its own implants for treating soft-tissue injuries. Over the ensuing years, Embody continued to poach employees from LifeNet as part of this development process, including Nathan Kemper, who also

left LifeNet to join Embody in 2015.

- 37. Beginning in 2017, Embody began filing its own patents on collagen-based products that incorporated LifeNet's patented technology. Embody's intellectual property strategy reveals that it has been well aware of the LifeNet Patents since their dates of issuance. For example, U.S. Publication No. 2016/0022865 (the "'865 Publication"), which is the published version of the application that eventually issued as the '223 Patent,¹ was cited and discussed by Embody and the USPTO during the prosecution of several Embody patents, including U.S. Patent No. 10,617,787 (the "'787 Patent") (attached as Exhibit E), U.S. Patent No. 11,116,870 (the "'870 Patent") (attached as Exhibit F), and U.S. Patent No. 11,213,610 (the "'610 Patent") (attached as Exhibit G). The '787 Patent, the '870 Patent, and the '610 Patent all list Dr. Francis as a co-inventor, and all three cite the '865 Publication on their face. Mr. Kemper is listed as a co-inventor on the '787 and '870 Patents.²
- 38. During the prosecution of the '787 Patent, Embody extensively discussed LifeNet's patented inventions in an office action response to the USPTO on March 15, 2019 (several months after the '223 Patent had issued). In that March 15, 2019 filing, Embody admitted that LifeNet's '865 Publication disclosed highly aligned fibers, which is a critical feature of LifeNet's patented inventions. Ex. H at 8. Embody again discussed LifeNet's patented inventions in another office action response on September 6, 2019, where Embody again acknowledged that the '865 Publication "teaches a scaffold having aligned fibers." Ex. I at 10.
  - 39. During the prosecution of the '870 Patent, in an office action on July 28, 2020 (more

<sup>&</sup>lt;sup>1</sup> See Ex. A at Cover (listing "US 2016/0022865" under "Prior Publication Data").

<sup>&</sup>lt;sup>2</sup> See, e.g., Ex. E at page 2 (listing 2016/0022865 to Francis under "References Cited"); Ex. F at page 2 (same); Ex. G at page 2 (same).

than a year and a half after the '223 Patent issued), the USPTO discussed LifeNet's '865 Publication, stating that it "teaches a scaffold comprising an aligned fiber." Ex. J at 7. The USPTO further explained that the '865 Publication's "invention further relates to a scaffold comprising one or more electrospun fibers wherein a fast Fourier transform (FFT) analysis result of the fibers have adjacent major peaks with about 180? [sic] Apart from each other." Id. (emphasis in the original). The USPTO also highlighted that in the '865 Publication "the scaffold may be in the form of one or more elongated sheets," and "includes fiber from collagen." Id. (emphasis in the original). In its response on January 28, 2021, Embody submitted a sworn declaration from Dr. Francis, in which he stated that he was Embody's Chief Scientific Officer and acknowledged that he was also a "named inventor" on LifeNet's '865 Publication. Ex. K at ¶ 2. Dr. Francis also acknowledged that the '865 Publication, which disclosed the inventions claimed in the LifeNet Patents, was "assigned on its face to LifeNet Health." Id.

40. On November 9, 2018, Dr. Francis and Mr. Kemper assigned their interests in Patent Application No. 16/152,963 ("the '963 Application") to Embody LLC. Ex. L at REEL: 047486 FRAME: 0570. The '963 Application is the parent application for the '787 and '870 Patents. Ex. E at Cover (listing "Appl. No.: 16/152,963"). The '787 Patent describes inventions that were developed by Dr. Francis and Mr. Kemper while they were still LifeNet employees. For example, claim 1 of the '787 Patent recites "An implantable ligament and tendon repair device comprising an annealed biopolymer sheet *having substantially aligned electrospun biopolymer fibers*..." Ex. E at 14:2-5 (emphasis added). Yet Dr. Francis had already developed this same technology years earlier at LifeNet (and assigned it to LifeNet). *See* Ex. A ('223 Patent) at Abstract (describing "[a] scaffold comprising an aligned fiber. The invention further relates to a scaffold comprising one or more electrospun fibers wherein a fast Fourier transform (FFT) analysis result

of the fibers have adjacent major peaks with about 180? apart from each other"). Similarly, the '870 Patent describes inventions that were developed by Dr. Francis and Mr. Kemper while they were still LifeNet employees. For example, claim 1 of the '870 Patent recites "[a]n implantable ligament and tendon repair device comprising an annealed biopolymer sheet *having* substantially aligned electrospun biopolymer fibers." Ex. F at 14:2-4 (emphasis added).

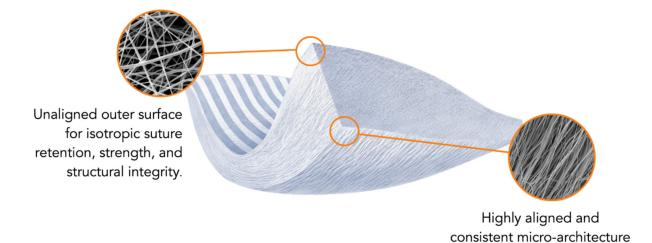
41. Per the terms of the Francis Employment Agreement, Dr. Francis was contractually obligated to assign the inventions described in the '787 and '870 Patents to LifeNet, and not any third party (including Embody). Ex. C (Francis Employment Agreement) at 4-5. Similarly, per the terms of the Kemper IP Agreement, Mr. Kemper was contractually obligated to assign these inventions to LifeNet, and not any third party (including Embody). Ex. D (Kemper IP Agreement) at 5.

### E. Embody Copies LifeNet's Patented Inventions in its Products

- 42. By 2018, Embody's CEO Jeff Conroy was attending industry tradeshows and publicly touting Embody's allegedly new "scaffold" that was made up of "microfibers that are aligned in the same direction" as the fibers of the native cells at the surgical site.<sup>3</sup> Just like LifeNet's patented invention, Embody's "new" scaffold would stimulate new cells and new tissue to greatly improve the repair process at the surgical site.
- 43. On information and belief, by unlawfully using LifeNet's patented inventions, Embody ultimately arrived at the TAPESTRY Biointegrative Implant ("TAPESTRY"). According to Embody, TAPESTRY "is a bioengineered collagen implant with a highly aligned & highly porous architecture specifically designed to support tendon and ligament healing." Copying

<sup>&</sup>lt;sup>3</sup> See "Rick Horrow interviews Jeff Conroy" at https://rickhorrow.tumblr.com/post/173264380601/rick-horrow-interviews-jeff-conroy (last visited September 21, 2023)

directly from LifeNet's patented electrospun fiber architecture, Defendants' promotional materials (shown below) highlight the way TAPESTRY's "highly aligned and consistent micro-architecture *mimics native tendon*." *See <a href="https://embody-inc.com/tapestry/">https://embody-inc.com/tapestry/</a>* (emphasis added) (last visited September 21, 2023).



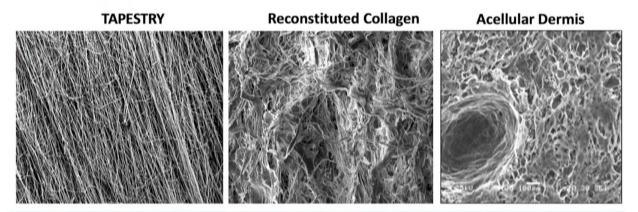
44. According to Defendants, TAPESTRY's "highly aligned collagen-based implant . . . gradually resorbs leaving new tendon-like tissue to augment the existing tendon." This "highly aligned" arrangement provides a "cell infiltration friendly microstructure." *Id*.

mimics native tendon.

45. Borrowing directly from LifeNet's patented inventions, Embody has promoted TAPESTRY's "superior micro-architecture for tendon healing" based on the fact that it is "significantly more porous *and ordered*" than conventional biomaterials. For example, during a presentation by Embody's CEO at the Emerging Medtech Summit in March 2022 (attached as Exhibit M), Embody touted the highly aligned electrospun fibers of the TAPESTRY implant compared to "conventional biomaterials":

<sup>&</sup>lt;sup>4</sup> Mr. Conroy's presentation can be viewed at <a href="https://www.youtube.com/watch?v=WOhFPD8uUZg">https://www.youtube.com/watch?v=WOhFPD8uUZg</a> (last visited September 21, 2023).


## Superior Micro-Architecture for Tendon Healing<sup>1</sup>



TAPESTRY is significantly more porous and ordered than conventional biomaterials and is an analog to native tendon structure

Ex. M at 7.

46. Yet, as shown in the table below, TAPESTRY's "highly aligned" electrospun fiber architecture is nothing more than a repackaging of LifeNet's highly aligned electrospun fibers that are claimed in the LifeNet Patents.



47. On October 9, 2020, Embody received FDA clearance for the TAPESTRY implant.

According to Defendants, "[p]reclinical studies of TAPESTRY showed dense collagenous fibrous connective tissue ingrowth into and around the scaffolding."

- 48. In its March 2022 presentation, Embody made known its plans to use LifeNet's patented inventions in TAPESTRY to treat an "unparalleled" number of injuries, including rotator cuff injuries, ACL and LCL tears, Achilles tendon ruptures, and quadriceps injuries. Ex. M at 9.
- 49. On information and belief, Embody began selling TAPESTRY in the United States in 2021.
- 50. In 2022, Embody launched the TAPESTRY RC, which is directed to rotator cuff repair and includes mechanisms for delivering and fixing the TAPESTRY implant at post-surgical sites in vivo:

### TAPESTRY RC System: Streamlined Delivery & Fixation



### Ex. M at 12.

- 51. Defendants provide videos on their website showing their customers how to use the TAPESTRY RC to practice the claimed inventions of the LifeNet Patents. *See https://embody-inc.com/tapestryrc/* (last visited September 21, 2023).
- 52. Not satisfied with using LifeNet's patented technology unlawfully in their TAPESTRY implant, Defendants also have been using LifeNet's patented technology in the

ActivBraid Collagen Suture ("ActivBraid"). According to Defendants, ActivBraid uses a "novel cross-linking" that has "no associated inflammatory response."

### MICROBRAID Overview

## Advantages over conventional High-Strength Orthopedic Sutures:

- Biologic: Biostimulative collagen stimulates angiogenesis, promotes new collagen formation and bio-integration.
- Balanced: Controlled degradation of collagen as remodeling occurs, retaining strength of UHMWPE fibers
- Biocompatible: Novel cross-linking has no associated inflammatory response.
- Strength: Comparable strength to conventional UHMWPE products (i.e. FiberWire) for high demand applications such as RCR, M/L Instability, etc.)
- Versatile: RFR 1.5mm & 2.5mm, #2 RND, 2-0 RND



Product attributes are highly tuneable based % and size of collagen fiber

Ex. M at 14.

- 53. Just as with LifeNet's '227 Patent, ActivBraid uses highly aligned, crosslinked collagen microfibers.<sup>5</sup>
- 54. On June 2, 2023, Defendants received FDA approval to market ActivBraid in the United States. Defendants have now begun advertising and selling ActivBraid in the United States.

  See https://www.zimmerbiomet.com/en/products-and-solutions/specialties/sports-medicine/activbraid.html#contact (last visited September 21, 2023).

### F. Zimmer Acquires Embody for LifeNet's Patented Inventions

55. The value of LifeNet's patented inventions in Embody's products did not go unnoticed by the market. On January 5, 2023, Zimmer announced that it had reached a definitive

<sup>&</sup>lt;sup>5</sup> Embody initially named the suture MICROBRAID during the R&D phase, but later abandoned that name in favor of ActivBraid.

agreement to acquire Embody for \$155 million at closing, with up to an additional \$120 million subject to achieving future regulatory and commercial milestones over a three-year period. In its press release announcing the acquisition, Zimmer touted "Embody's complete portfolio of collagen-based biointegrative solutions to support healing in the most challenging orthopedic soft tissue injuries — including the TAPESTRY® biointegrative implant for tendon healing and TAPESTRY® RC, one of the first arthroscopic implant systems for rotator cuff repair." Embody's CEO Jeff Conroy also stated "[w]e are excited for the potential to create value for patients and customers in new ways and believe the combination of Embody's innovative products and Zimmer Biomet's established portfolio will bring new solutions to the market that could redefine the standard of care." See <a href="https://investor.zimmerbiomet.com/news-and-events/news/2023/01-05-2023-120317843">https://investor.zimmerbiomet.com/news-and-events/news/2023/01-05-2023-120317843</a> (last visited September 21, 2023).

56. Zimmer's press release understates the value of LifeNet's patented inventions--"Embody's complete portfolio of collagen-based biointegrative solutions" consists of only two
product lines (TAPESTRY and ActivBraid), and *both* of these products practice LifeNet's patented
inventions. Zimmer therefore recognizes the growing market demand for the inventions in the
LifeNet Patents.

### **COUNT 1: PATENT INFRINGEMENT OF THE '223 PATENT**

- 57. LifeNet realleges and incorporates by reference the allegations set forth in paragraphs 1-56 above.
- 58. Defendants made, used, offered for sale, and sold TAPESTRY, and Defendants continue to make, use, offer for sale, and sell TAPESTRY in the United States.
- 59. As shown in the claim chart attached as Exhibit N, pursuant to 35 U.S.C. § 271(a), Defendants have directly infringed at least claim 1 of the '223 Patent (either literally or under the

doctrine of equivalents) by making, using, offering for sale, and/or selling the TAPESTRY implant in the United States. Defendants' infringement is ongoing.

- 60. On information and belief, Defendants have been aware that the TAPESTRY implant infringes at least claim 1 of the '223 Patent since the date of the '223 Patent's issuance. Embody repeatedly and extensively discussed a number of the patented features of the '223 Patent during the prosecution of Embody's own later-filed patents. *Supra* ¶¶ 38-39. All of these discussions occurred well after the '223 Patent had issued.
- 61. Furthermore, Embody employed Dr. Francis—the co-inventor of the '223 Patent—for over seven years until 2021. In a declaration dated January 27, 2021, Dr. Francis admitted that the inventions in the '865 Publication (which are claimed in the LifeNet Patents) were "assigned... to LifeNet Health." Ex. K, ¶ 2. Dr. Francis co-founded Embody, served as Embody's Chief Scientific Officer and Vice President of R&D, and developed Embody's infringing TAPESTRY implant. See <a href="https://embody-inc.com/embody-competes-for-another-milestone-victory/">https://embody-inc.com/embody-competes-for-another-milestone-victory/</a> (last visited September 20, 2023). Defendants also continue to employ Mr. Kemper as their Director of Engineering. Mr. Kemper worked closely with Dr. Francis on LifeNet's novel electrospinning technology while they were both employed by LifeNet. Defendants are also aware that the TAPESTRY implant infringes at least claim 1 of the '223 Patent by virtue of the filing of LifeNet's complaint.
- 62. Defendants have manufactured, used, sold, and offered to sell the TAPESTRY in spite of their awareness of its infringement of the '223 Patent. Thus, Defendants' infringement of the '223 Patent has been (and continues to be) willful and deliberate.
  - 63. Defendants' infringement of the '223 Patent will continue unless enjoined by this

<sup>&</sup>lt;sup>6</sup> See https://embody-inc.com/img 6242/ (last visited September 25, 2023).

Court.

- 64. As a direct and proximate cause of Defendants' infringement of the '223 Patent, LifeNet has suffered and will continue to suffer irreparable injury and damages in an amount not yet determined for which LifeNet is entitled to relief.
- 65. Because Defendants' infringement of the '223 Patent is willful and deliberate, LifeNet is entitled to enhanced damages under 35 U.S.C. § 284 and to attorneys' fees and costs under 35 U.S.C. § 285.

### **COUNT 2: PATENT INFRINGEMENT OF THE '227 PATENT**

- 66. LifeNet realleges and incorporates by reference the allegations set forth in paragraphs 1-56 above.
- 67. On information and belief, Defendants have used ActivBraid, and continue to use ActivBraid in the United States.
- 68. As shown in the claim chart attached as Exhibit O, Defendants' use of the ActivBraid sutures for testing purposes infringed and continues to infringe at least claim 1 of the '227 Patent pursuant to 35 U.S.C. § 271(a) either literally or under the doctrine of equivalents.
- 69. Defendants also infringe at least claim 1 of the '227 Patent with respect to ActivBraid sutures sold to customers inside the United States pursuant to 35 U.S.C. § 271(b). As shown in Exhibit O, such United States customers directly infringe at least claim 1 of the '227 Patent pursuant to 35 U.S.C. § 271(a) when they use the ActivBraid suture. Defendants actively induce the infringement of their United States customers by encouraging their customers to use the ActivBraid, as evidenced by Defendants' promotional materials for the ActivBraid on Defendants' website. See <a href="https://www.zimmerbiomet.com/en/products-and-solutions/specialties/sports-medicine/activbraid.html#contact">https://www.zimmerbiomet.com/en/products-and-solutions/specialties/sports-medicine/activbraid.html#contact</a> (last visited September 21, 2023).

Defendants encourage their customers to do so in spite of knowing that such use infringes at least claim 1 of the '227 Patent.

- 70. Defendants also infringe at least claim 1 of the '227 Patent with respect to their customers inside the United States pursuant to 35 U.S.C. § 271(c). Such United States customers directly infringe at least claim 1 of the '227 Patent pursuant to 35 U.S.C. § 271(a) when they use the ActivBraid. Defendants contribute to the infringement of their United States customers by selling the ActivBraid to their customers, which includes the claimed features of claim 1 of the '227 Patent. As shown in Exhibit O, these features are a material part of the invention of at least claim 1 of the '227 Patent and are not a staple article or commodity of commerce suitable for substantial noninfringing use. There is no way to use the ActivBraid without infringing claim 1 of the '227 Patent, because ActivBraid must be implanted at a tissue defect and applied to the tissue defect in order to perform its intended function. Defendants sell the ActivBraid to their customers with the knowledge that the ActivBraid is especially made or especially adapted for use in infringing at least claim 1 of the '227 Patent, as evidenced by Defendants' promotional materials for the ActivBraid found Defendants' website. See on https://www.zimmerbiomet.com/en/products-and-solutions/specialties/sportsmedicine/activbraid.html#contact (last visited September 21, 2023).
- 71. On information and belief, Defendants have been aware that the ActivBraid suture infringes at least claim 1 of the '227 Patent since the date of the '227 Patent's issuance. Embody repeatedly and extensively discussed a number of the patented features of the '227 Patent during the prosecution of Embody's own later-filed patents. *Supra* ¶¶ 38-39.
- 72. Furthermore, Embody employed Dr. Francis—the co-inventor of the '227 Patent—for over seven years until 2021. In a declaration dated January 27, 2021, Dr. Francis admitted that

the inventions in the '865 Publication (which are claimed in the LifeNet Patents) were "assigned . . . to LifeNet Health." Ex. K, ¶ 2. Dr. Francis co-founded Embody, served as Embody's Chief Scientific Officer and Vice President of R&D, and developed Embody's infringing ActivBraid suture. Defendants also continue to employ Mr. Kemper as their Director of Engineering. Mr. Kemper worked closely with Dr. Francis on LifeNet's novel electrospinning technology while they were both employed by LifeNet. Defendants are also aware that the ActivBraid suture infringes at least claim 1 of the '227 Patent by virtue of the filing of LifeNet's complaint.

- 73. Defendants used and continue to use the ActivBraid suture despite their awareness of its infringement of the '227 Patent. Thus, Defendants' infringement of the '227 Patent has been (and continues to be) willful and deliberate.
- 74. Defendants' infringement of the '227 Patent will continue unless enjoined by this Court.
- 75. As a direct and proximate cause of Defendants' infringement of the '227 Patent, LifeNet has suffered and will continue to suffer irreparable injury and damages in an amount not yet determined for which LifeNet is entitled to relief.
- 76. Because Defendants' infringement of the '227 Patent is willful and deliberate, LifeNet is entitled to enhanced damages under 35 U.S.C. § 284 and to attorneys' fees and costs under 35 U.S.C. § 285.

#### **COUNT 3: TORTIOUS INTERFERENCE WITH CONTRACT**

- 77. LifeNet realleges and incorporates by reference the allegations set forth in paragraphs 1-56 above.
- 78. LifeNet had valid and binding contractual relationships with Dr. Francis and Mr. Kemper, namely the Francis Employment Agreement and the Kemper IP Agreement, respectively.

- 79. Under the Francis Employment Agreement, Dr. Francis agreed "to assign, and hereby does assign, to LifeNet Health any and all of his or her right, title, and interest in and to all such Works." Ex. C (Francis Employment Agreement), § 4.
- 80. Dr. Francis further agreed "never to exploit, challenge, seek to register, or assign or license to any third party, directly or indirectly anywhere in the world, any of the rights owned by, or assigned to, LifeNet Health hereunder." *Id.*
- 81. Under the Kemper IP Agreement, Mr. Kemper agreed "to assign, and hereby does assign, to LifeNet Health any and all of his or her right, title, and interest in and to all such Works." Ex. D (Kemper IP Agreement), § 7.
- 82. Similarly, under the Kemper IP Agreement, Mr. Kemper agreed "never to exploit, challenge, seek to register, or assign or license to any third party, directly or indirectly anywhere in the world, any of the rights owned by, or assigned to, LifeNet hereunder." *Id*.
- 83. On information and belief, Embody was aware that Dr. Francis and Mr. Kemper were subject to these provisions in their agreements with LifeNet. Dr. Francis co-founded Embody and was employed there until 2021. Mr. Kemper left LifeNet to join Embody in 2015 and is currently Embody's Director of Engineering.
- 84. Embody, through its predecessor-in-interest Embody LLC, intentionally interfered with the contractual relationship between Dr. Francis and LifeNet by inducing or causing Dr. Francis to breach the Francis Employment Agreement. More specifically, Embody induced Dr. Francis to breach Section 4 of the Francis Employment Agreement on November 9, 2018 when Dr. Francis assigned his interests in the inventions of at least the '787 Patent and '870 Patent to Embody's predecessor in interest Embody LLC. Embody was aware that the inventions described in the '787 and '870 Patents were developed by Dr. Francis while he was still a LifeNet employee,

and thus under Section 4 of the Francis Employment Agreement, those inventions are owned by LifeNet, and Dr. Francis was contractually obligated to refrain from assigning those inventions to any third party (including Embody).

- 85. Embody, through its predecessor-in-interest Embody LLC, intentionally interfered with the contractual relationship between Mr. Kemper and LifeNet by inducing or causing Mr. Kemper to breach the Kemper IP Agreement. More specifically, Embody induced Mr. Kemper to breach Section 7 of the Kemper IP Agreement on November 9, 2018 when Mr. Kemper assigned his interests in the inventions of at least the '787 Patent and '870 Patent to Embody's predecessor in interest Embody LLC. Embody was aware that the inventions described in the '787 and '870 Patents were developed by Mr. Kemper while he was still a LifeNet employee, and thus under Section 7 of the Kemper IP Agreement, those inventions are owned by LifeNet, and Mr. Kemper was contractually obligated to refrain from assigning those inventions to any third party (including Embody).
- 86. Upon information and belief, all of these acts occurred within the Commonwealth of Virginia.
- 87. As a result of Embody's tortious interference, LifeNet has suffered damages, including at least through the loss of the value of its intellectual property in at least the '787 and '870 Patents that was developed by Dr. Francis and Mr. Kemper while they were LifeNet employees, intellectual property to which LifeNet has ownership rights by virtue of the Francis Employment Agreement and the Kemper IP Agreement.
- 88. Although LifeNet is entitled to damages to compensate it for the harm is has already suffered, the damages will not provide an adequate remedy at law, as Defendants have profited from this interference by unlawfully exploiting inventions that rightfully belong to LifeNet. This

harm cannot be adequately remedied by monetary damages, and LifeNet is entitled to an order transferring ownership of at least the '787 and '870 Patents (as well as any other Embody patents and patent applications describing inventions developed by Dr. Francis and Mr. Kemper while they were LifeNet employees) to LifeNet.

### **PRAYER FOR RELIEF**

WHEREFORE, LifeNet requests that:

- a) The Court enter judgment that Defendants have infringed one or more claims of the '223 Patent;
- b) The Court enter judgment that Defendants have infringed one or more claims of the '227 Patent;
- c) The Court enter an injunction restraining and enjoining Defendants, and their respective officers, agents, servants, employees, attorneys, and those persons in active concert or participation with Defendants who receive actual notice of the order by personal service or otherwise, from any further sales or use of their infringing products and/or services and any other infringement of the LifeNet Patents, whether direct or indirect;
- d) The Court enter an award of damages to compensate LifeNet for Defendants' infringement, including damages pursuant to 35 U.S.C. § 284, such as an award of LifeNet's lost profits on sales lost to Defendants and/or a reasonable royalty on Defendants' sales, not only of the TAPESTRY and ActivBraid, but also convoyed goods and services; prejudgment and post-judgment interest, and ongoing royalties in the absence of a permanent injunction;

e) The Court find that Defendants have willfully infringed and are willfully infringing

one or more claims of the LifeNet Patents and award treble damages due to

Defendants' deliberate and willful conduct;

f) The Court declare this case to be exceptional under 35 U.S.C. § 285 or otherwise,

and award LifeNet its reasonable attorneys' fees, costs, and expenses incurred in

bringing this action;

g) The Court enter judgment that Defendants have tortiously interfered with LifeNet's

contractual relationships with Dr. Francis;

h) The Court enter judgment that Defendants have tortiously interfered with LifeNet's

contractual relationships with Mr. Kemper;

i) The Court award LifeNet damages for past harm it has suffered from Embody's

tortious interference in an amount to be determined at trial;

j) The Court enter an injunction transferring ownership of at least the '787 and '870

Patents to LifeNet, along with any other Embody patents and patent applications

describing inventions developed by Dr. Francis and Mr. Kemper while they were

LifeNet employees; and

k) The Court grant such other and further relief as it deems to be just and proper.

**JURY DEMAND** 

LifeNet hereby demands a trial by jury on all claims, issues and damages so triable.

Dated: September 27, 2023 Respectfully submitted,

/s/ Brian C. Riopelle

Brian C. Riopelle (VSB No. 36454)

George B. Davis (VSB No. 83165)

McGuireWoods LLP

800 East Canal Street Richmond, VA 23219-3916 Telephone: 804-775-1000 Facsimile: 804-225-5377 briopelle@mcguirewoods.com gdavis@mcguirewoods.com

Counsel for Plaintiff LifeNet Health